Today's seminar will begin shortly.



Enable Your Audio!



To listen via your computer, enable your audio speakers.



To listen via phone, dial **1-855-797-9485**. Enter the access code **663 040 250** and the pound (#) key. Then follow the system prompts to synchronize your phone line and web I.D., located under the Event Info tab.



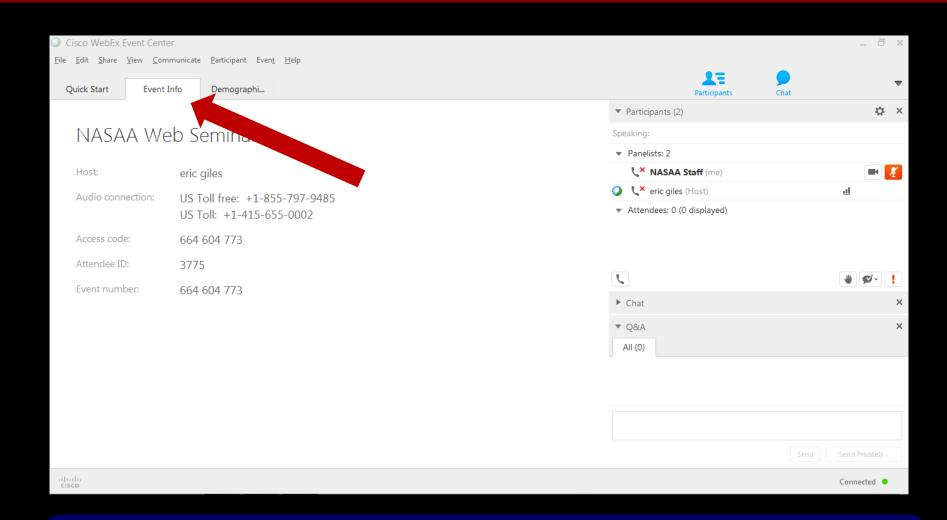
Visualizing Grant Diversity: The Demographics of State Arts Agency Grants



Pam Breaux
President & CEO

Tech Tips

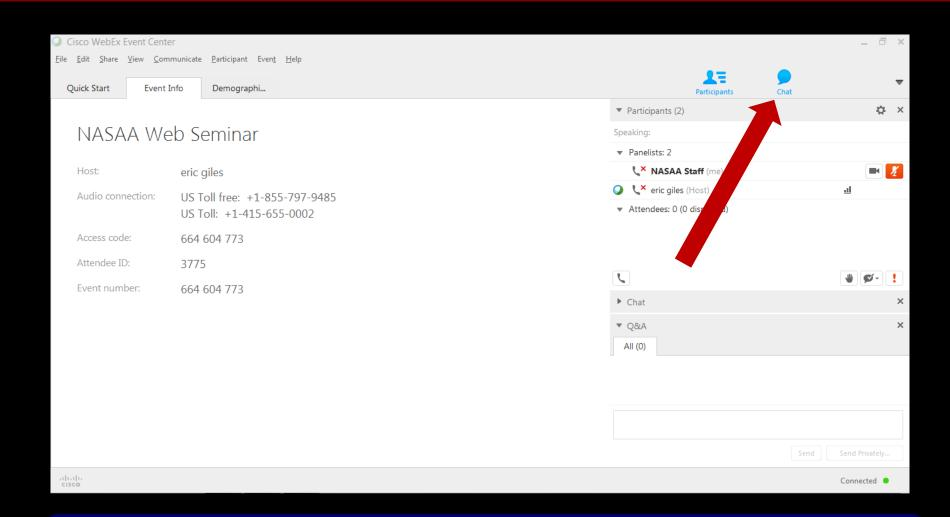




If you have joined us today via a telephone, please complete your connection following the system prompts to synchronize your phone line and web identity.

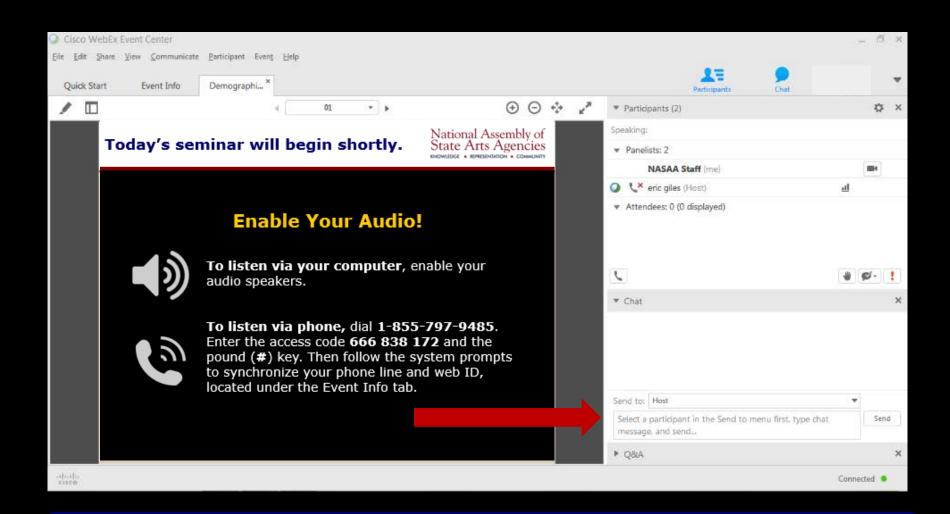
Tech Tips





If you have joined us today via a telephone, please complete your connection following the system prompts to synchronize your phone line and web identity.

Tech Tips



If you have joined us today via a telephone, please complete your connection following the system prompts to synchronize your phone line and web identity.



Kelly Liu Grants Data Associate

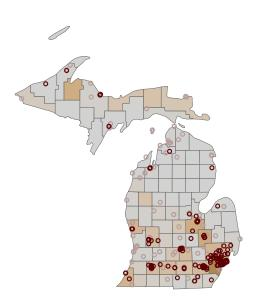


Patricia Mullaney-Loss Research Associate



Ryan Stubbs Research Director

Visualizing Grant Diversity



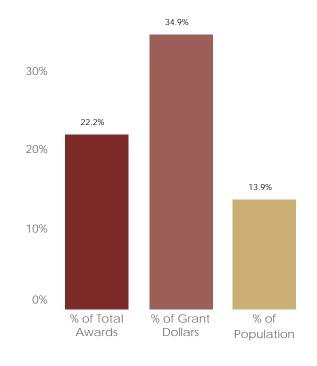
The Demographics of State Arts Agency Grants

November 2, 2017

National Assembly of State Arts Agencies KNOWLEDGE * REPRESENTATION * COMMUNITY


A tool to help state arts agencies:

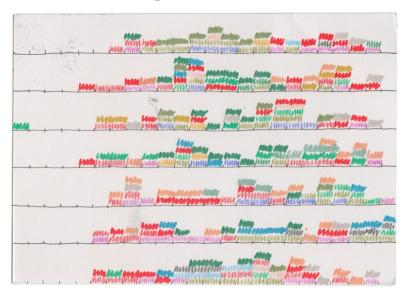
- communicate
- report
- plan
- benchmark



DEI and Data

- In alignment with NASAA work on diversity, equity and inclusion
- Not a definitive path, but a resource
- Demographic data from two different angles





Images: Dear Data, Week 32: A Week of Sounds

Key Changes to the FDR

FY2014

- Street Address
- More accurate geocoding

FY2016

- New beneficiary data
- Populations Benefited by Race/Ethnicity
- Populations Benefited by Age
- Populations Benefited by Distinct Groups
- Activity locations



Demographic data comes from the American Community Survey(ACS)

A continuous survey method that provides data every year in between the 10-year census

Dashboards




How to set up your demonstration

Contact:

Kelly Liu NASAA Grants Data Associate 202-347-6532 x101

kelly.liu@nasaa-arts.org



What's on your mind?



Thank you



Thanks for participating!

Questions or comments about this session?
Contact NASAA Learning Services Manager Eric Giles:
eric.giles@nasaa-arts.org

Support from NASAA's member state arts agencies and the National Endowment for the Arts made this session possible.